# THE ANNUAL QUALITY ASSURANCE REPORT (AQAR) OF THE IQAC (2011-12)





# **Peet Memorial Training College**

Mavelikara, Alappuzha (Dist.), Kerala – 690101 www.peetmemorialcollege.org peetmemorialcollege@gmail.com

# The Annual Quality Assurance Report (AQAR) of the IQAC (2011-12)

All NAAC accredited institutions will submit an annual self-reviewed progress report to NAAC, through its IQAC. The report is to detail the tangible results achieved in key areas, specifically identified by the institutional IQAC at the beginning of the academic year. The AQAR will detail the results of the perspective plan worked out by the IQAC.(*Note: The AQAR period would be the Academic Year. For example, July 1, 2012 to June 30, 2013*)

I.Details of the Institution							
Peet Memorial Training College							
Peet Memorial Training College							
Mavelikara							
Alappuzha (Dist)							
Kerala							
690101							
peetmemorialcollege@gmail.com							
0479-2302226, 2307859							
Dr. Ashok Alex Philip							
0479-2302226							
9847824692							

Mobile:	9446710671
IQAC e-mail address:	peetiqac@gmail.com
1.3 NAAC Track ID(For ex. MHCO)	GN 18879) 12314
1.4 NAAC Executive Committee No. (For Example EC/32/A&A/143 dd	EC/32/391 Ualed 03.05.2004
This EC no.is available in the right of your institution's Accreditation	
1.5Website address:	www.peetmemorialcollege.org

Dr.Jibby George

Web-link of the AQAR:

http://peetmemorialcollege.org/iqac/

For ex. http://www.ladykeanecollege.edu.in/AQAR2012-13.doc

**1.6Accreditation Details** 

Name of the IQAC Co-ordinator:

Sl.No.	Cuelo	Grade	CGPA	Year of	Validity
S1.1NO.	Cycle	Grade	COFA	Accreditation	Period
1	1 <sup>st</sup> Cycle	B++	82.5	2005	5 years
2	2 <sup>nd</sup> Cycle				
3	3 <sup>rd</sup> Cycle				
4	4 <sup>th</sup> Cycle				

1.7Date of Establishment of IQAC : DD/MM/YYYY

01-07-2004

**1.8AQAR** for the year(*for example 2010-11*)

2011-12

1.9Details of the previous year's AQAR submitted to NAACafterthe latest Assessment and Accreditation by NAAC ((for example AQAR 2010-11submitted to NAAC on 12-10-2011)

i.	AQAR	(DD/MM/YYYY)4
ii.	AQAR	(DD/MM/YYY)
iii.	AQAR	(DD/MM/YYYY)

- iv. AQAR\_\_\_\_\_\_(DD/MM/YYYY)
- 1.10Institutional Status

I

University	✓ State Central Deemed Private
Affiliated College	Yes 🖌 No 🗌
Constituent College	Yes 🖌 No 🗌
Autonomous collegeof UGC	Yes No 🗸
Regulatory Agency approved Institut	ion Yes 🖌 No
(eg. AICTE, BCI, MCI, PCI, NCI)	
Type of Institution Co-education	on 🖌 Men 🗌 Women
Urban	Rural 🖌 Tribal
Financial StatusGrant-in-aid	$\Box$ UGC 2(f) $\checkmark$ UGC 12B $\checkmark$
Grant-in-aid	d +Self Financing Totally Self-financing
1.11Type of Faculty/Programme	
Arts Science	Commerce Law PEI(PhysEdu)
TEI (Edu)Engineering	g Health Science Management
Others(Specify)	Education
1.12Name of the Affiliating Universit	ty (for the Colleges) University of Kerala

### 1.13 Special status conferred by Central/ State Government-- UGC/CSIR/DST/DBT/ICMR etc

Autonomy by State/Central Govt. / University	-
University with Potential for Excellence	- UGC-CPE -
DST Star Scheme -	UGC-CE -
UGC-Special Assistance Programme	- DST-FIST -
UGC-Innovative PG programmes	- Any other ( <i>Specify</i> ) -
UGC-COP Programmes	-
2.IQACComposition and Activitie	<u>s</u>
2.1No. of Teachers	5
2.2No. of Administrative/Technical staff	2
2.3No. of students	4
2.4No. of Management representatives	
2.5No. of Alumni	4
2. 6No. of any other stakeholder and	
community representatives	1
2.7 No. of Employers/ Industrialists	-
2.8 No. of other External Experts	1
2.9 Total No. of members	18
2.10No. of IQAC meetings held	2
2.11 No. of meetings with various stakeholders:	No. Faculty 2

Non-Teaching Staff Students 2 Alumni 2 Others 2
2.12Has IQAC received any funding from UGC during the year? Yes No 🖌
If yes, mention the amount
2.13Seminars and Conferences (only quality related)
(i) No. of Seminars/Conferences/ Workshops/Symposia organized by the IQAC
Total Nos. International National State Institution Level 2
(ii) Themes Role of ICT in Teacher Education
2.14Significant Activities and contributions made by IQAC
Organization of seminars/workshops – Development of innovative teaching strategies – Faculty development programmes – Campus initiatives
2.15Plan of Action by IQAC/Outcome
The plan of action chalked out by the IQAC in the beginning of the year towards quality enhancement and the outcome achieved by the end of the year *
Plan of Action Achievements
Conducting Seminars / Workshops Faculty development programmes Campus initiativesDevelopment of techno-pedagogues Eco-friendly Campus
* Attach the Academic Calendar of the year as Annexure.
2.15Whether the AQAR was placed in statutory body Yes No
Management Syndicate Any other body
Provide the details of the action taken
Organization of seminars/workshops to equip the faculty with more ICT enabled instructional strategies – Development of innovative teaching strategies – Faculty development programmes – Campus initiatives

# Criterion – I

# I. Curricular Aspects

Level of the Programme	Number of existing Programmes	Number of programmes added during the year	Number of self-financing programmes	Number of value added / Career Oriented programmes
PhD				
PG			1	
UG	1			
PG Diploma				
Advanced Diploma				
Diploma				
Certificate				
Others				
Total	1		1	
Interdisciplinary				
Innovative				

1.1 Details about Academic Programmes

# 1.2 (i) Flexibility of the Curriculum: CBCS/Core/Elective option / Open options(ii) Pattern of programmes:

Pattern	Number of programmes
Semester	2 Semesters (1 B.Ed and 1 M.Ed)
Trimester	
Annual	

\*Please provide an analysis of the feedback in the Annexure

1.4 Whether there is any revision/update of regulation or syllabi, if yes, mention their salient aspects.

No

1.5 Any new Department/Centre introduced during the year. If yes, give details.

No

# Criterion – II

### 2. Teaching, Learning and Evaluation

2.1 Total No. of permanent faculty	Total	Asst. Professors	Associate Professors	Professors	Others
	11	5	6		

4

2.2 No. of permanent faculty with Ph.D.

2.3 No. of Faculty Positions Recruited (R) and Vacant(V) during the year

Asst.		Associa	ite	Profes	sors	Others		Total	
Profes	sors	Profess	ors						
R	V	R	V	R	V	R	V	R	V
5	1	6							

2.4 No. of Guest and Visiting faculty and Temporary faculty 1

2.5Faculty participation in conferences and symposia:

No. of Faculty	International level	National level	State level
Attended	5	11	8
Presented papers	8	17	3
Resource Persons	1	3	1

2.6Innovative processes adopted by the institution in Teaching and Learning:

Adopted film based learning in Social Science, Flexible Curriculum, VASK approach in Social Science, ICT Integration, Experiential learning, Models of Teaching

2.7Total No. of actual teaching days during this academic year

200

2.8Examination/ Evaluation Reforms initiated by

2.9No. of faculty members involved in curriculum

the Institution(for example: Open Book Examination,Bar Coding, Double Valuation, Photocopy, Online MultipleChoice Questions)

1	

None

restructuring/revision/syllabus development

as member of Board of Study/Faculty/Curriculum Development workshop

2.10Average percentage of attendance of students

75	

2.11 Course/Programme wise distribution of pass percentage :

Title of the Programme	Total no. of students		Ι	Division		
1 to growthing	appeared	Distinction %	I %	II %	Failure	Pass %
B.Ed	130	13.07	84.6	-	1.53	97.6
M.Ed	10	-	40	60	-	100

2.12How does IQAC Contribute/Monitor/Evaluate the Teaching & Learning processes:

Regular discussions on the teaching-learning processes and examination results, feedback is collected and suggestions for improvement formulated.

2.13Initiativesundertaken towards faculty development

Faculty / Staff Development Programmes	Number of faculty benefitted
Refresher courses	1
UGC – Faculty Improvement Programme	
HRD programmes	1
Orientation programmes	2
Faculty exchange programme	1
Staff training conducted by the university	
Staff training conducted by other institutions	2
Summer / Winter schools, Workshops, etc.	7
Others	1

2.14Details of Administrative and Technical staff

Category	Number of Permanent Employees	Number of Vacant Positions	Number of permanent positions filled during the Year	Number of positions filled temporarily
Administrative Staff	11			
Technical Staff	1			

# Criterion – III

## 3. Research, Consultancy and Extension

#### 3.1 Initiatives of the IQAC in Sensitizing/Promoting Research Climate in the institution

The college has a research guide, guiding PhD scholars under the Bharathiyar University. Emphasis is given on the identification of research topics of prime significance. The post graduate department also fosters a spirit of research, by encouraging students to indulge in research oriented activities.

#### 3.2 Details regarding major projects

	Completed	Ongoing	Sanctioned	Submitted
Number	-	-	-	-
Outlay in Rs. Lakhs	-	-	-	-

#### 3.3 Details regarding minor projects

	Completed	Ongoing	Sanctioned	Submitted
Number	2	-	-	-
Outlay in Rs. Lakhs	1,80,000	-	1,80,000	-

#### 3.4 Details on research publications

	International	National	Others
Peer Review Journals	-	6	-
Non-Peer Review Journals	-	1	-
e-Journals	-	-	-
Conference proceedings	9	16	-

3.5 Details on Impact factor of publications:

Range

	Average	
--	---------	--

h-index

Nos. in SCOPUS

3.6 Research funds sanctioned and received from various funding agencies, industry and other organisations

Nature of the Project	Duration Year	Name of the funding Agency	Total grant sanctioned	Received
Major projects				
Minor Projects	1 year	UGC	1,80,000	1,25,000
Interdisciplinary Projects				
Industry sponsored	1 year	KCSTE	15,000	15,000
Projects sponsored by the University/ College				
Students research projects (other than compulsory by the University)			20,000	20,000
Any other(Specify)				
Total				1,60,000

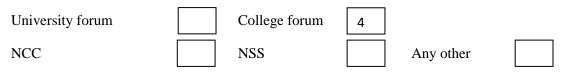
3.7 No. of books published	i) With ISI	BN No.	-	Chapters in	Edited B	ooks _	
ii) Without ISBN No.			2				
3.8 No. of University Depart	ments recei	ving fund	is from				
	GC-SAP	-	CAS _	DBT Sche	DST-F		
3.9 For colleges Auton INS	omy	-	IPE - CE -		T Star Sc y Other (s		
3.10 Revenue generated thro	ugh consult	ancy	-				
3.11No. of conferences	Lev		International	National	State	University	College
organized by the Institution	Num		2	2	-	-	-
organized of the institution	agenc	soring cies	-	-	-	-	-
				<u>і                                    </u>	·		
3.12No. of faculty served as	experts, cha	airperson	s or resource p	ersons	5		
3.13No. of collaborations	]	Internatio	onal 1 N	ational 1		Any other	
3.14No. of linkages created of	luring this y	/ear	1			L	
3.15Total budget for research	h for curren	t year in		)			
From Funding agency		- ] From	Management	of Universi	tv/Colleg	e	7
	1,95,000		wianagement		ty/coneg	с	
Total 1	,95,000						
3.16No. of patents received t	his vear	Tuna	of Patent		Nu	mh an	
I	j			Applied	INUI	nber 1	
		National		Granted		1	
		Internati		Applied Granted		-	
		Comme	rcialised	Applied		-	
				Granted		-	

3.17No. of research awards/ recognitions received by faculty and research fellows Of the institute in the year

Tota	ıl	International	National	State	University	Dist	College
		1	-	-	-	-	-

3.18No. of faculty from the Institution who are Ph.D.Guides	L			
and students registered under them	2			
3.19 No. of Ph.D. awarded by faculty from the In	stitution	-		
3.20No. of Research scholars receiving the Fellow	vships (Newly enro	lled + exi	sting ones)	
JRF SRF	Project Fell	lows	Any other	
3.21No. of students Participated in NSS events:	None			
	University level		State level	
	National level		International level	
3.22No.of students participated in NCC events: N	lone			
	University level		State level	
	National level		International level	
3.23 No. of Awards won in NSS: Nil				
	University level		State level	
	National level		International level	
3.24 No. of Awards won in NCC: Nil				
	University level		State level	
	National level		International level	

3.25No. of Extension activities organized



3.26Major Activities during the year in the sphere of extension activities and Institutional Social Responsibility

- Arranged science and mathematics exhibitions for school students
- Arranged quiz competition for school students
- National Science Day celebrations
- Distributed learning aids to practising schools
- Arranged Value Education classes
- Arranged Counselling sessions
- Bridge Course in Computer Education
- Distributed wheel chairs for disabled persons
- Started pension plans

## Criterion – IV 4.Infrastructure and Learning Resources

4.1 Details of increase in infrastructure facilities:

Facilities	Existing	Newly created	Source of Fund	Total
Campus area	5 acres	Nil	Management	5 acres
Class rooms	11	Nil	Management	11
Laboratories	2	Nil	Management	2
Seminar Halls	2	Nil	Management	2
No. of important equipments purchased	32 items	45 items	UGC	
$(\geq 1-0 \text{ lakh})$ during the current year.		18 computers	MP Fund	
Value of the equipment purchased		12,94,235	UGC	
during the year (Rs. in Lakhs)		3,60,000	MP Fund	
Others				

4.2 Computerization of administration and library: The college office is automated. The library facilities have been computerized. The details of students, salary bill preparation, student grants etc. have also been computerized.

#### . 4.3 Library services:

	Existing		Newl	y added	Total	
	No.	Value	No.	Value	No.	Value
Text Books	6711	13.63	66	36800	6777	14
Reference Books	567	5.72	-	-	567	5.72
e-Books	-	-	-	-	-	-
Journals	2	3000	-	-	2	3000
e-Journals	-	-	-	-	-	-
Digital Database	-	-	-	-	-	-
CD & Video	14	1980				
Others (specify)	-	-	-	-	-	-

4.4Technology up gradation (overall)

	Total Computers	Computer Labs	Internet	Browsing Centres	Computer Centres	Office	Depart- ments	Others
Existing	30	1	1	1	1	2	Nil	-
Added	38	Nil	Nil	Nil	Nil	2	8	2 (Staffr oom, Hostel)
Total	68	1	1	1	1	4	8	2

4.5Computer, Internet access, training to teachers and students and any other programme for technology upgradation (Networking, e-Governance etc.)

Classes are equipped with computers and LCD projector. Intel training provided for teachers. Workshop and Seminar conducted for students on the role of ICT in teacher education

4.6Amount spent on maintenance:

i) ICT	34,315
ii)Campus Infrastructure and facilities	55,105
iii) Equipments	1,27,024
iv) Others	32,799
Total :	2,49,243

# Criterion – V 5. Student Support and Progression

5.1 Contribution of IQAC in enhancing awareness about Student Support Services

Student induction programme at the beginning of the academic year, through which students were made aware of the potentials and possibilities of the course, and the expectations raised.

Financial assistance is proferred to economically backward students.

Personal mentoring is provided by the teachers to students.

Mock Interviews and grooming sessions are conducted at the departmental level that help the students ready themselves for test situations in the future.

Updated prospectus and handbooks are published annually by the institution.

5.2 Efforts made by the institution for tracking the progression

At the end of each semester, student feedback is collected.

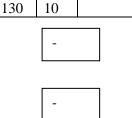
UG

Guidance provided by the faculty members to the students in practicums/field work

PG

#### 5.3 (a) Total Number of students

(c) No. of international students



Ph. D.

Others

Men No	%	Women No
-		-

Last Year					This Year						
General	SC	ST	OBC	Physically Challenged	Total	General	SC	ST	OBC	Physically Challenged	Total
58	21	-	54	1	133	76	17	-	25	-	130

Demand ratio

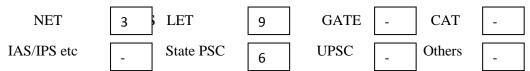
Dropout % Nil

5.4Details of student support mechanism for coaching for competitive examinations (If any)

The teaching faculty provides coaching and conducts classes for equipping the students to prepare for competitive examinations like NET and SET.

No. of students beneficiaries 21

5.5 No. of students qualified in these examinations



5.6 Details of student counselling and career guidance

Orientation programme is provided at the beginning of the course to the entire batch of students. Guidance is provided at the individual level by teachers. Special counselling sessions led by practising counsellors are also held for the needy.

No.	of	students	benefitted
-----	----	----------	------------

140	

#### 5.7Details of campus placement

	Off Campus		
Number of Organizations Visited	Number of Students Participated	Number of Students Placed	Number of Students Placed
5	47	7	-

#### 5.8Details of gender sensitization programmes

Various gender sensitization programs are held throughout the academic year. The Women's Day celebrations are also held with focus on gender sensitization.

#### **5.9Students Activities**

5.9.1 No. of students participated in Sports, Games and other events

State/ University level	-	National level	-	International level	-	
-------------------------	---	----------------	---	---------------------	---	--

No. of students participated in cultural events

State/ University level	2	National level	-	International level	-

5.9.2 No. of medals /awards won by students in Sports, Games and other events

Sports : State/ University level	-	National level	-	International level	-
Cultural: State/ University level	1	National level	-	International level	-

#### 5.10Scholarships and Financial Support

	Number of students	Amount	
Financial support from institution	-	-	
Financial support from government			
Financial support from other sources	-	-	
Number of students who received International/ National recognitions	-	-	

#### 5.11Student organised / initiatives

Fairs	: State/ University level	1	National level	International level	
Exhibition	n: State/ University level	1	National level	International level	

3

5.12No. of social initiatives undertaken by the students

5.13 Major grievances of students (if any) redressed:

Library Timing, Bus Concession, Bathroom facilities, Waste management

# Criterion – VI

### 6. Governance, Leadership and Management

6.1 State the Vision and Mission of the institution

The vision, as envisaged by Rev. Joseph Peet, focussed on different areas like promotion of holistic development of students, human rights and justice, women empowerment, social upliftment and eco-friendliness. The Peet Mission is to produce intellectually competent, morally upright, socially comminted, spiritually inspired and emotionally well balanced, patriotic men and women to act as role models in the service of humanity.

#### 6.2Does the Institution has a management Information System

Yes. The following activities are efficiently maintained through the MIS.

- 1. Accounts and finance salary disbursal
- 2. Student attendance
- 3. Library facilities

6.3Quality improvement strategies adopted by the institution for each of the following:

6.3.1 Curriculum Development

 Curricular activities amply reflect the instructional objectives.
Feedback of the stakeholders (students, guardians, alumni and management) are continually taken into consideration.
Variegated strategies are employed to make the curriculum outcome based.
Various assessment tools (direct and indirect) are used.
Measures are adopted to merge the curricular activities with the vision and mission of the college.

6.3.2 Teaching and Learning

Amalgamation of different techniques – interactive sessions – demonstrations- group discussions – debates – role plays – assignments – workshops - seminars

6.3.3 Examination and Evaluation

Internal and external evaluations are done simultaneously. Maintenance of high evaluation standards has been a priority.

6.3.4 Research and Development

The college has a research guide, guiding PhD scholars under Bharathiyar University. Emphasis is given on the identification of research topics of prime significance. The post graduate department also fosters a spirit of research, by encouraging students to indulge in research oriented activities. 6.3.5 Library, ICT and physical infrastructure / instrumentation

Computer based library management system – constantly updated quality books and journals – lecture videos – podcast collection – Book bank – ever increasing collection of reference books – e-library facility – regular updation of infrastructure keeping in mind modernization – eradication of obsolence – electronic equipments – language labscience labs – psychology lab – canteen – college hostel

#### 6.3.6 Human Resource Management

Enhancing the skills of faculty members with a view to creating techno –pedagogues – faculty and staff development through training sessions and workshops – Orientation programmes and refresher courses – ICT orientation programmes for non-teaching staff

#### 6.3.7 Faculty and Staff recruitment

As per UGC norms – notification in newspapers followed by interview – board consisting of members as per the UGC norms

#### 6.3.8 Industry Interaction / Collaboration

Extensive interaction with national and state level boards of education including the CTE, SCERT, NCERT – Teachers increasingly collaborate in curriculum revision and examination reforms - Interactions wth NGOs like WWF and Thanal

#### 6.3.9 Admission of Students

Done as per the state norms – Admission as per the merit list prepared by LBS, with 15 percent of the students admitted under the community quota

#### 6.4Welfare schemes for

Teaching	Promotion / Increments
Non teaching	Promotion / Increments
Students	Ample recognition Awards and scholarships for achievements Endowments

6.5Total corpus fund generated 8,13,994					
6.6 Wh	6.6 Whether annual financial audit has been done Yes 🖌 No				
6.7 Wh	ether Academic a	nd Administrative	Audit (AAA)has	been done?	
	Audit Type	Ex	ternal	Internal	
		Yes/No	Agency	Yes/No	Authority
	Academic	-	-	$\checkmark$	Principal
	Administrative	-	-	$\checkmark$	Principal
6.8 Does the University/ Autonomous College declares results within 30 days? For UG Programmes Yes No 🗸					
		For PG Programm	nes Yes	No 🗸	

6.9 What efforts are made by the University/ Autonomous College for Examination Reforms?

High standards are consistently maintained in evaluation – high degree of objectivity is maintained in all exams that are conducted internally – Student feedback regarding evaluation procedures is collected which helps retain a high level of transparency in the proceedings – online testing

6.10 What efforts are made by the University to promote autonomy in the affiliated/constituent colleges?

The University of Kerala has specified a set of criteria that are required of an autonomous college on the basis of the UGC norms. The State government too has fixed a scale of 10-point norms for granting the status. Basic infrastructure, research experience and higher qualification of teachers, excellence in extracurricular activities of students, are some of the points.

6.11 Activities and support from the Alumni Association

Annual meetings are conducted every year during the second week of February – Film festivals are organized – traffic awareness classes conducted

#### 6.12 Activities and support from the Parent – Teacher Association

PTA formed at the beginning of every academic year – two meetings are conducted annually whereby periodic evaluation is done regarding the academic and non-academic activities – appraisal from guardians is also sought

6.13 Development programmes for support staff

IT training programmes for support staff are continually conducted internally with the support of the faculty members – opportunities for skill upgradation are also provided

6.14 Initiatives taken by the institution to make the campus eco-friendly

Banning of plastic – biogas plant – cleanliness initiatives – banning of smoking / alcohol – vegetable gardening – vermi-composting – medicinal garden – waste management strategies – degradable waste (open composting) and non-degradable waste (incinerator)

# Criterion – VII

## 7. Innovations and Best Practices

7.1 Innovations introduced during this academic year which have created a positive impact on the functioning of the institution. Give details.

- Development of excellence through capacity building of the teachers.
- Maintenance of high levels of ethical standards in Teaching Practice.
- Publication of the journal Peet Pedagogic Discourses

7.2Provide the Action Taken Report (ATR) based on the plan of action decided upon at the beginning of the year

- Seminars and workshops were conducted at the college level.
- Efforts were initiated to motivate students to appear for competitive exams like UGC NET/JRF and other similar tests. Coaching classes were conducted for students involving the services of the faculty members as well as the alumni members.

7.3 Give two Best Practices of the institution(please see the format in theNAAC Self-studyManuals)

- ICT Integration
- Monthly General Staff Council Meetings held

7.4Contribution to environmental awareness / protection

Banning of plastic – biogas plant – cleanliness initiatives – banning of smoking / alcohol – vegetable gardening – vermin-composting – medicinal garden – waste management strategies – degradable waste (open composting) and non-degradable waste (incinerator) – distribution of pamphlets – celebration of environment related days

7.5 Whether environmental audit was conducted?

No

7.6Any other relevant information the institution wishes to add. (for example SWOT Analysis)

The Peet Memorial Training College, Mavelikara was founded in 1960 in memory of the Rev. Joseph Peet, who was one of the leading missionaries, sent by the CMS to South India.

The college is affiliated to the University of Kerala, accreditted by NAAC, at B+ + level, recognised by the NCTE and offers a one year teachers training course leading to the Degree of Bachelor of Education in six subjects: English, Mathematics, Natural Science, Physical Science, Social Studies and Commerce with sanctioned strength of 150 Masters Degree in Education (M.Ed.) is also being offered from 2005 - 2006.

M.Ed. course was started in the college in 2006 in the self financing sector with a sanctioned strength of 12 students. Right from the inception, eminent scholars and able administrators have served as Principals. The college has been giving initiative in starting innovative programmes in the field of research, education and extension services. The result in the University examinations have been consistently excellent and the college has carved a niche for itself in the field of Teacher Education in Kerala.

\*\*\*

#### 8. Plans of institution for next year

Construction of a College Hostel

Establishment of a Wifi campus

Dr.Jibby George

Dr.Ashok Alex Philip

Signature of the Coordinator, IQAC

Signature of the Chairperson, IQAC

#### Annexure I

#### Abbreviations:

CAS	-	Career Advanced Scheme
CAT	-	Common Admission Test
CBCS	-	Choice Based Credit System
CE	-	Centre for Excellence
COP	-	Career Oriented Programme
CPE	-	College with Potential for Excellence
DPE	-	Department with Potential for Excellence
GATE	-	Graduate Aptitude Test
NET	-	National Eligibility Test
PEI	-	Physical Education Institution
SAP	-	Special Assistance Programme
SF	-	Self Financing
SLET	-	State Level Eligibility Test
TEI	-	Teacher Education Institution
UPE	-	University with Potential Excellence
UPSC	-	Union Public Service Commission

\*\*\*\*\*